Entity	Transportation Funding Shortfall*	New Gas Tax Revenue**	Potential Local Option Revenue***	Total Potential Revenue - HB 362
Utah County	-\$14,145,790		\$3,345,558	
Alpine	-\$33,493		\$93,317	\$156,289
American Fork	-\$3,100,035	-	\$593,667	\$743,786
Cedar Fort	\$40,248			\$8,587
Cedar Hills	-\$479,979			
Eagle Mountain	-\$635,317	\$139,034		\$351,725
Elk Ridge	-\$35,083	\$17,316		\$42,077
Fairfield	\$27,694		\$1,491	\$6,969
Genola	-\$80,881	\$18,267	\$14,384	\$32,651
Goshen	\$329		87	\$14,491
Highland	-\$84,153			\$265,063
Lehi	-\$794,177	\$279,552	\$730,625	\$1,010,178
Lindon	-\$268,532	\$63,456	\$308,015	\$371,472
Mapleton 🔪	-\$53,667	\$56,777	\$83,947	\$140,724
Orem	-\$3,263,792	\$443,145	\$1,642,163	\$2,085,308
Payson 🖌 🔪	\$82,451	\$108,645	\$235,555	\$344,201
Pleasant Grove	\$23,255	\$177,341	\$374,122	\$551,464
Provo	-\$666,043	\$550,026	\$1,477,178	\$2,027,205
Salem	-\$79,757	\$51,613	\$70,024	\$121,637
Santaquin 📐	\$844,202	\$61,427	\$92,504	×>> \$153,931
Saratoga Springs	-\$216,407	\$103,739	\$236,050	\$339,790
Spanish Fork 🛛 🔔	-\$2,560,613	\$192,929	\$458,814	\$651,743
Springville 🦰	-\$4,060,291	\$174,051	\$403,888	\$577,939
Vineyard	\$6,192	\$3,316	\$21,048	\$24,364
Woodland Hills	-\$59,479	\$12,033	\$ <mark>12,742</mark>	\$24,775
Utah Transit Authority	_	_	\$6,408,718	\$6,408,718
Countywide Totals	-\$29,593,118	\$3,338,531	\$17,119,677	\$20,458,208





Report Number 727 January 2015

KEY FINDINGS

- The Class B and C Road Fund covers roughly only one-third of local transportation costs.
- Proactive pavement maintenance can save cities and counties hundreds of thousands of dollars per lanemile over the life of a roadway

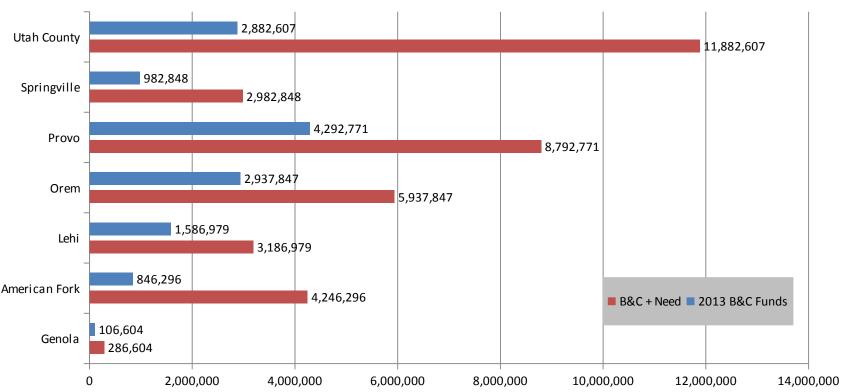
The Roads Less Traveled

Survey Analysis and Research Regarding Utah's Local Roads



Maintaining Roads | B&C Funds vs. Need

- Polled Utah County and Select Municipalities
- All agree B&C funding does not cover maintenance needs
- B&C funds used almost exclusively for road maintenance
- Local funds are typically used for larger new or reconstruction projects



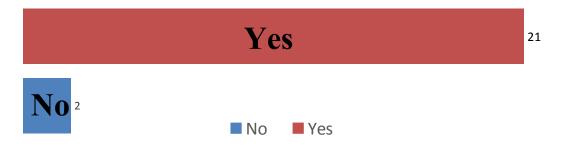
The need is 2 to 6 times the current B&C funds

Local Option Transportation Sales Tax Survey – May 2015

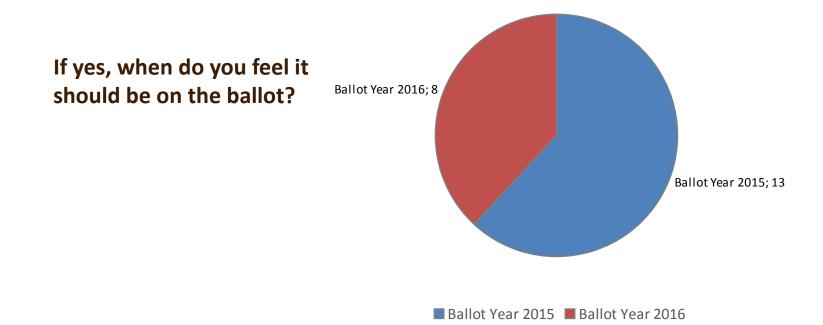
HB 362 enables the Utah County Commission to impose a 0.25% general sales tax for transportation after voter approval. The revenue generated must be used for transportation as follows:

40% to Cities 40% to Utah Transit Authority 20% to Utah County

Would you support the Utah County Commission imposing a 0.25% general sales tax for transportation as described above?



Local Option Transportation Sales Tax Survey – May 2015



If no, share your concerns?

1 - Not in favor of 40% to UTA otherwise in favor tax

1 - Getting more than enough money with the gas tax, budget in the black.

If your city plans to have any additional bond measures or questions on the ballot in 2015, please describe them:

- Will have a RAP/Care tax on the 2015 ballot
- Currently studying a concept to build a combined recreation, library and senior center facility. It will possibly on the November 2015 ballot. If not, it would be on the 2016 ballot
- Sewer Bond maybe in 2015 or 2016
- Possible City tax rate increase
- Looking at ZAP tax
- Bond Election November 2015 for \$11-12 Million for a new Activities and Aquatic Center.

If your city plans to have any additional bond measures or questions on the ballot in 2016, please describe them.

- Might have a road fee by then.
- Alpine School District will have a Bond issue for Schools in 2016
- Looking at possible RAP tax
- Don't know yet
- Sewer Bond maybe in 2015 or 2016
- Possible city tax rate increase
- Bond Election November 2015 for \$11-12 Million for a new Activities and Aquatic Center.

Response From

Alpine American Fork Cedar Fort Cedar Hills Draper Eagle Mountain Elk Ridge Fairfield Genola Goshen Highland City Lehi Mapleton

Orem Payson Pleasant Grove Provo Santaquin Saratoga Springs Spanish Fork Springville Woodland Hills

No Response From

Lindon Salem Vineyard County Commission

Additional comments you may add them below.

- Strong supporter of this tax measure being on the ballot. The people need to be able to vote on this in either 2015 or 2016.
- Opposed to any tax increases, must of what the County Commission has done is proper
- This was discussed at a recent MAG Meeting and the County agreed to proceed with the measure.
- Let's get it done. Sooner the better
- My council is split and believes that UTA should not have been piggybacked on the tax. They should be getting there own quarter cent ballot item. If you asked us I would say we are neutral to the tax on the ballet. I would not sign or campaign one way or another for the ballet item.
- There are those organizing to put BRT on ballot and the misinformation being circulated is that there is a tax raise to do this. This 1/4 cent sales tax will get mixed into that and it will help defeat this. Let's get the BRT over with and then have the election.

MPO Finance Committee Meeting – June 2015

Place the Item on the 2015 Ballot?

Alpine	Provo Yes
American Fork	Salem
Cedar Fork Yes	Santaquin
Cedar Hills Yes	Saratoga Springs
Draper	Spanish Fork
Eagle Mountain Yes	Springville, Yes
Elk Ridge	Vineyard
Fairfield	Woodland Hills
Genola	Utah County Yes
Goshen	Utah County No
Highland	Utah County Yes
Lehi	UTA
Lindon Yes	UDOT
Mapleton No	
Orem Yes	
Payson	
Pleasant Grove Yes	

Utah County 4Th Quarter Cent= \$17m

40% Cities 20% County 40% UTA

• UTA \$6.4m

.1

• Cities \$6.4m

• County \$4.3m

Entity	Transportation Funding Shortfall*	New Gas Tax Revenue**	Potential Local Option Revenue***	Total Potential Revenue - HB 362
Utah County	-\$14,145,790		\$3,345,558	
Alpine	-\$33,493		\$93,317	\$156,289
American Fork	-\$3,100,035	-	\$593,667	\$743,786
Cedar Fort	\$40,248			\$8,587
Cedar Hills	-\$479,979			
Eagle Mountain	-\$635,317	\$139,034		\$351,725
Elk Ridge	-\$35,083	\$17,316		\$42,077
Fairfield	\$27,694		\$1,491	\$6,969
Genola	-\$80,881	\$18,267	\$14,384	\$32,651
Goshen	\$329		87	\$14,491
Highland	-\$84,153			\$265,063
Lehi	-\$794,177	\$279,552	\$730,625	\$1,010,178
Lindon	-\$268,532	\$63,456	\$308,015	\$371,472
Mapleton 🔪	-\$53,667	\$56,777	\$83,947	\$140,724
Orem	-\$3,263,792	\$443,145	\$1,642,163	\$2,085,308
Payson 🖌 🔪	\$82,451	\$108,645	\$235,555	\$344,201
Pleasant Grove	\$23,255	\$177,341	\$374,122	\$551,464
Provo	-\$666,043	\$550,026	\$1,477,178	\$2,027,205
Salem	-\$79,757	\$51,613	\$70,024	\$121,637
Santaquin 📐	\$844,202	\$61,427	\$92,504	×>> \$153,931
Saratoga Springs	-\$216,407	\$103,739	\$236,050	\$339,790
Spanish Fork 🛛 🔔	-\$2,560,613	\$192,929	\$458,814	\$651,743
Springville 🦰	-\$4,060,291	\$174,051	\$403,888	\$577,939
Vineyard	\$6,192	\$3,316	\$21,048	\$24,364
Woodland Hills	-\$59,479	\$12,033	\$ <mark>12,742</mark>	\$24,775
Utah Transit Authority	_	_	\$6,408,718	\$6,408,718
Countywide Totals	-\$29,593,118	\$3,338,531	\$17,119,677	\$20,458,208

Utah County Sales Tax and Vehicle Registration Fee Update

Utah County Has 4 Transportation Taxes / Fee

								ANTIN	л z								
			COMBIN x Rates S ER TAXE Rates	IED SAL	& USE ES ANE o Strear (TO CE t as of (TAX ACT USE TA nline Sa RTAIN T October	T AX RATE les Tax I RANSA 1, 2011	Rules		LS = Local S MT = Mass T MA = Add'l 1 MF = Mass t CT = County SM = Supple HH = County Transi RH = Rural 1	Mass Trausit Taz ran Fixed Guidev Option Transpo emental State Sale y Airport, Highw it Hospital Tax cal, Cultural, Zoo	icipality) rays Tax y Option Sale Option Tax r Town Optio t Community Resort Comm	ar ion Sales Tax n Tax n Option Tax munity Tax t Comm. Tax s not an incorporated city or				
	Cnty/																
Leasting	City											W7 UT	<u> </u>	TO TN			Combined
Location	Code	ST* 4.70% *	LS	MT	MA	MF	СТ	SM	HH	RH		MZ HT		TO TN	RR	RA	Sales Rate
Snyderville Basin Tr Dist	(a) 22-900		1.00%	0.30%							0.10%		0.25%			<u>l</u>	6.35%
Tooele County	23-000	4.70% *	1.00%										0.25%				5.95%
Erda	(a) 23-017	4.70% *	1.00%	0.30%						_		_					
Grantsville	23-023	4.70% *	1.00%	0.30%							1st	Quarte	er 1985	5 - Vot	ed pe	r Citv	V
Lakepoint	(a) 23-030	4.70% *	1.00%	0.30%						Ψ						тл	-
Lincoln	(a) 23-065	4.70% *	1.00%	0.30%						_		\$14.5N	i/ Yr - D	nrecuy	100	IA	
Ophir	23-037	4.70% *	1.00%							_	 		0.2070				5.059/
Stockton	23-046	4.70% *	1.00%	0.000/						_			0.25%				5.95%
Tooele City	23-048	4.70% *	1.00%	0.30%			2	4 0.			06 /00	- 16)	Votod	25 00	nta I	~~ ^	0 Conto
Vernon Wendover	23-050 23-052	4.70% *	1.00%				, zn	a Qu	larte	rev	06 (Par	rt 10) -	voled	.25 ce	nis, l	eg:	30 Cents
Rush Vallev	23-052	4.70% *	1.00%			— Y	·		\$17	7 4 1	1/Vr (29	% HWY	c-87%	Rail-59	% Trai	ncit)	
Stansbury Park	(a) 23-056	4.70% *	1.00%	0.30%					717		i/ ii (0/		5 07 /0	Run 5/	o na	1310)	
Stansbury Park				0.50%					!		<u></u>		0.2376				0.2070
Uintah County	24-000	4.70% *	1.00%								0.409/		0.059/			1	6.059/
Naples	24-014	4.70% *	1.00%							3	rd Oua	rter 20	09 (Pa	rt 18)	- Cou	ntv	
Vernal	24-024	4.70% *	1.00%										•	· · · · · · · · · · · · · · · · · · ·		· · ·	
Ballard	24-028	4.70% *	1.00%			L	I		F	۱dm	in. Act	ion - \$1	L4.5M/	'Year -	100%	6 HW	'Ys
Utah County	25-000	4.70% *	1.00%	0.: 5%		0. 0%			0.20%		1 1		0.25%			1	0.70%
Alpine	25-001	4.70% *	1.00%	0.: 5%		0.: 0%			0.25%				0.25%				6.75%
American Fork	25-002	4.70% *	1.00%	0.: 5%		0.: 0%			0.25%				0.25%				6.75%
Cedar Fort	25-019	4.70% *	1.00%	125%		1 50%			0.25%				0.25%				6.75%
Draper City Soun	25-029	4.70% *	1.00%	0.75%		0.10%			0.25%				0.25%				6.75%
Eagle Mountain	25-030	4.70% *	1.00%	0.25%		0.30%			0.25%				0.25%				6.75%
	25.035	A 700/ *	4 0.09/	0.250/		0 200/	1	l	0.050/		1 1		0.050/		1	1	6 759/






\$10 Vehicle Registration Fee 2006 - Enacted by Utah County Commission by administrative action, \$3.4M/Year – 100% Right of Way projects



.4

Transportation Sales Tax Use by County

Prepared by Chad Eccles, (801) 229-3824



Utah County Transportation Sales Taxes 2012-2017

Funding and Projects

			t 15) \$15m/yr		State Do	Cour ads100	1	nission A	d Quarte dministr egional R	ative Act	tion 2009	9 \$12.5	1	05¢		Vehicle Registration Fee County Commission Adm. 2006 \$3.7m/yr ROW - \$10				*MPO Funds		Total Funds	
		Leg. Changed to .30 8%HWY/92% Transit		Во		Cash Flow		Bo	-		Flow	Во		Cash Flow		Bond		Cash Flow					
1st Quarter	Project Name	Cost Paid		Cost	Paid	Cost	Paid	Cost	Paid	Cost	Paid	Cost	Paid	Cost	Paid	Cost	Paid	Cost	Paid	Cost	Paid	Cost	Paid
Vote 1985-2010 \$12.5m/yr	I-15 CORE			22.300	22.300			12.700	12.700			2.426	2.426			27.574	27.574					65.000 m	65.000 m
	American Fork 900 West							3.500														3.500 m	0.000 m
Directly to UTA	Elk Ridge DR	0.946						7.054	0.019													8.000 m	0.019 m
Bus Fleet O&M	Freedom BLVD RR Bridge									7.400				2.100				0.500				10.000 m	0.000 m
	Geneva RD			0.760	0.760							10.900	10.900					3.380	3.380	4.960	3.540	20.000 m	18.580 m
	HWY 147					1.750																1.750 m	0.000 m
	Lehi 2300 West	2.800	2.129																			2.800 m	2.129 m
	Murdock Connector	1.984						0.216	0.216	1.970												4.170 m	0.216 m
	North County Blvd	15.634	9.283	16.455	10.033	7.862		10.937	0.435			5.439	5.325	2.852								59.179 m	25.076 m
	Pioneer Crossing BLVD	30.000	30.000																			30.000 m	30.000 m
	Pony Express PKWY							1.658	1.658	0.242		1.600	1.600									3.500 m	3.258 m
	Provo NW Connector Study							2.500	0.313													2.500 m	0.313 m
	Provo Reservoir Canal Trail	2.900	2.900																	-		2.900 m	2.900 m
	Santaquin Main ST			1.215				2.165	1.759													3.380 m	1.759 m
	US 6 Elberta																					0.000 m	0.000 m
	Interest Expense	5.736	5.736			0.293	0.293			0.293	0.293											6.322 m	6.322 m
	Project Totals	60.000	50.048	40.730	33.093	9.905	0.293	40.730	17.101	9.905	0.293	20.365	20.251	4.952	0.000	27.574	27.574	3.880	3.380	4.960	3.540	223.001 m	155.572 m
	Total Funding Available	60.000	60.000	40.730	40.600	11.545	5.995	40.730	40.580	11.545	5.995	20.365	20.300	5.772	2.997	27.574	27.574	4.980	4.060	4.960	4.960	228.201 m	213.061 m
	Balance	0.000	9.952	0.000	7.507	1.640	5.702	0.000	23.479	1.640	5.702	0.000	0.049	0.820	2.997	0.000	0.000	1.100	0.680	0.000	1.420	5.200 m	57.488 m
	Cash Flow & Bonding	n	ia		Total Bonding 101.825 Total Cash Flow 28.862										Bond 27.574 CF 4.980 na 129.399).399		

Notes: Cash flow Total Available for Part 19 is projected amounts for 6 years, 2012 through 2017

*MPO funds of \$4.69m are used for Geneva RD and paid back by funding American Fork 900 West and a portion of Santaquin Main ST.

11 October 2011

Utah County Transportation Projects

Recently Completed, 2013 Construction, & Funded

